General information about company

Scrip code	509945
NSE Symbol	
MSEI Symbol	
ISIN	INE077P01034
Name of the company	THACKER AND COMPANY LIMITED
Whether company is SME	No
Class of Security	Equity Shares
Type of report	Quarterly
Quarter Ended / Half year ended/Date of Report (For Prelisting / Allotment)	31-12-2018
Date of allotment / extinguishment (in case Capital Restructuring selected) / Listing Date	
Shareholding pattern filed under	Regulation 31 (1) (b)

Declaration

Sr. No.	Particular	Yes/No Promoter and Promoter Group		Public shareholder	Non Promoter- Non Public
1	Whether the Listed Entity has issued any partly paid up shares?	No	No	No	No
2	Whether the Listed Entity has issued any Convertible Securities ?	No	No	No	No
3	Whether the Listed Entity has issued any Warrants ?	No	No	No	No

4	Whether the Listed Entity has any shares against which depository receipts are issued?	No	No	No	No
5	Whether the Listed Entity has any shares in locked-in?	No	No	No	No
6	Whether any shares held by promoters are pledge or otherwise encumbered?	No	No		
7	Whether company has equity shares with differential voting rights?	No	No	No	No

Table I - Summary S	Statement holding	of specified securities
---------------------	-------------------	-------------------------

	Category		No. of fully	No. Of Partly	No. Of shares	Total nos.	Shareholding as a % of total no. of shares	Number of Voting Rights held in each class of securities (IX)				
Category (I)	of shareholder	Nos. Of shareholders (III)	paid up equity shares	paid- up equity	underlying Depository	shares held (VII) =	(calculated as per	No of Vot	Total as a			
	(II)		held (IV)	shares held (V)	Receipts (VI)	(IV)+(V) + (VI)	SCRR, 1957) (VIII) As a % of (A +B+C2)	Class eg: X	Class eg:y	Total	% of (A+B +C)	
(A)	Promoter & Promoter Group	7	590730			590730	54.31	590730		590730	54.31	
(B)	Public	180	496989			496989	45.69	496989		496989	45.69	
(C)	Non Promoter- Non Public											
(C1)	Shares underlying DRs											

file:////10.0.0.197/d/199Data/D9DataBackup-19042016/Data/Data/Naveen/TCL/TCL% 202018-19/BSE/SHP/31-12-2018/TCL_XBRL_Report_December% 202018.html (2 of 25)16-01-2019 PM 02:04:53

 $file:///10.0.0.197/d/199Data/D9DataBackup-19042016/Data/Data/Naveen/TCL/TCL\%202018-19/BSE/SHP/31-12-2018/TCL_XBRL_Report_December\%202018.html and the second seco$




	Table I - Summary Statement holding of specified securities										
Category	Chitstanding	Shares Underlying	Shares	No. Of Shares Underlying Outstanding convertible	Shareholding , as a % assuming full conversion of convertible securities (as	Number of Locked in shares (XII)		Number of Shares pledged or otherwise encumbered (XIII)		Number of equity shares held in	
(I)		securities and No. Of Warrants (Xi) (a)	a percentage of diluted share capital) (XI)= (VII) +(X) As a % of (A+B+C2)	No. (a)	As a % of total Shares held (b)	No. (a)	As a % of total Shares held (b)	dematerialized form (XIV)			
(A)	Promoter & Promoter Group				54.31					590730	
(B)	Public				45.69					446221	
(C)	Non Promoter- Non Public										
(C1)	Shares underlying DRs										

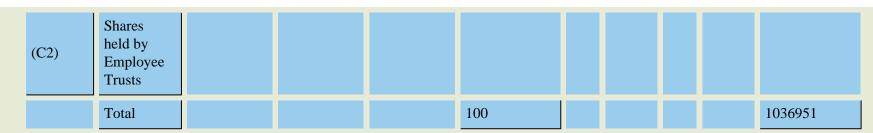


Table II - Statement showing shareholding pattern of the Promoter and Promoter Group

	Name of the		No. of fully	No. Of Partly	No. Of shares	Total nos. shares	Shareholding as a % of total no. of shares	Number of se	-	Rights held (IX)	in each
Sr.		Nos. Of shareholders (III)	paid up equity shares	paid- up equity	underlying Depository	held (VII) = (IV) +(V)+ (VI)	(calculated as per SCRR, 1957) (VIII) As a % of (A +B+C2)	No of Vot	ting (XIV	as a	
	(I)		held (IV)	shares held (V)	Receipts (VI)			Class eg: X	Class eg:y	Total	% of Total Voting rights
А	Table II - State	ble II - Statement showing shareholding pattern of the Promoter and Promoter Group									
(1)	Indian										
(a)	Individuals/ Hindu undivided Family	2	38630			38630	3.55	38630		38630	3.55
(d)	Any Other (specify)	3	526100			526100	48.37	526100		526100	48.37
Sub-Total (A)(1)		5	564730			564730	51.92	564730		564730	51.92
(2)	Foreign	Foreign									

(a)	Individuals (NonResident Individuals/ Foreign Individuals)	2	26000			26000	2.39	26000	26000	2.39
Sub-Total (A)(2)		2	26000			26000	2.39	26000	26000	2.39
Total Shareholding of Promoter and Promoter Group (A)= (A)(1)+(A) (2)		7	590730			590730	54.31	590730	590730	54.31
В	Table III - State	ement showing	shareholdin	g pattern o	of the Public s	hareholder				
(1)	Institutions									
(f)	Financial Institutions/ Banks	1	83159			83159	7.65	83159	83159	7.65
Sub-Total (B)(1)		1	83159			83159	7.65	83159	83159	7.65
(3)	Non-institution	8								
(a(i))	Individuals - i.Individual shareholders holding nominal share capital up to Rs. 2 lakhs.	154	147053			147053	13.52	147053	147053	13.52
(e)	Any Other (specify)	25	266777			266777	24.53	266777	266777	24.53
Sub-Total (B)(3)		179	413830			413830	38.05	413830	413830	38.05

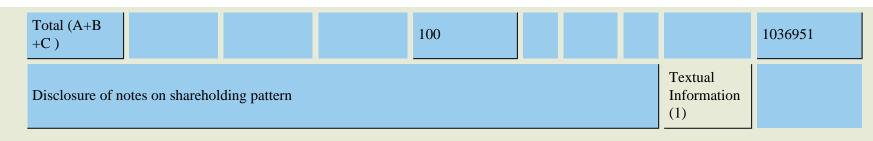
file:////10.0.0.197/d/199Data/D9DataBackup-19042016/Data/Data/Naveen/TCL/TCL%202018-19/BSE/SHP/31-12-2018/TCL_XBRL_Report_December% 202018.html (5 of 25)16-01-2019 PM 02:04:53

Total Public Shareholding (B)=(B)(1) +(B)(2)+(B) (3)		180	496989			496989	45.69	496989	496989	45.69
С	Table IV - State	ement showing s	shareholding	g pattern	of the Non Pro	omoter- Non	Public sharehol	der		
Total (A+B +C2)		187	1087719			1087719	100	1087719	1087719	100
Total (A+B +C)		187	1087719			1087719	100	1087719	1087719	100

Table	Table II - Statement showing shareholding pattern of the Promoter and Promoter Group									
	No. Of Shares	No. of Shares	No. Of Shares Underlying	Shareholding, as a % assuming full conversion of convertible	Lock	ber of ed in s (XII)	pledg other	ber of Shares ged or wise nbered (XIII)	Number of	
Sr.	Outstanding convertible securities (X)	Underlying Dutstanding convertible securitiesUnderlying Underlying Outstanding Warrants (Xi)Outstanding convertible securities		securities (as a percentage of diluted share capital) (XI)= (VII) +(X) As a % of (A+B+C2)	No. As a % of total Shares held (b)		No. (a)	As a % of total Shares held (b)	equity shares held in dematerialized form (XIV)	
А	Table II - Stat	ement showing	shareholding par	ttern of the Promo	ter and	Promoter	Group			
(1)	Indian									
(a)		3.55 38630								
(d)			48.37					526100		
Sub-Total (A) (1)				51.92					564730	

(2)	Foreign								
(a)				2.39					26000
Sub-Total (A) (2)				2.39					26000
Total Shareholding of Promoter and Promoter Group (A)= (A)(1)+(A) (2)				54.31					590730
В	Table III - Stat	ement showing	shareholding pa	ttern of the Public	shareh	older			
(1)	Institutions								
(f)				7.65					83159
Sub-Total (B) (1)				7.65					83159
(3)	Non-institution	18							
(a(i))				13.52					96537
(e)				24.53					266525
Sub-Total (B) (3)				38.05					363062
Total Public Shareholding (B)=(B)(1) +(B)(2)+(B) (3)				45.69					446221
С	Table IV - Stat	Table IV - Statement showing shareholding pattern of the Non Promoter- Non Public shareholder							
Total (A+B +C2)				100					1036951

 $file: /// 10.0.0.197/d/199Data/199Data/Backup-19042016/Data/Data/Data/Naveen/TCL/TCL \% 202018-19/BSE/SHP/31-12-2018/TCL_XBRL_Report_December \% 202018.html (7 of 25)16-01-2019 PM 02:04:53 PM 02:04:55 PM 02:05 PM 02:05 PM$



Text Block

Textual Information()	Dear Sir/Ma'am, Following persons/entities are to be considered to be part of the Promoter Group of the Company Fujisan Technologies Limited (PAN - AAACF8163C), Pudumjee Holding Limited (PAN- AAGCP2877H), Kairos Investments - (PAN- AANFK2264M), Arun Jatia HUF (PAN - AAIHA8845B), Mahabir Prasad Jatia Family Trust (PAN - AAATM0805D), Poonam Jatia Family Trust (PAN - AADAP2514L), Pudumjee Paper Products Limited (PAN - AAHCP9601Q), AMJ Land Holdings Limited (Formerly known as Pudumjee Pulp & Paper Mills Limited) (PAN - AABCP0310Q), Pudumjee Investments & Finance Company Limited (PAN - AABCP0080D), 3P Land Holdings Limited (Formerly known as Pudumjee Industries Limited) (PAN - AAACP04878), Pudumjee Hygiene Products Limited (PAN - AADCP3446K), Vasudha Jatia Trust, (PAN-AACTV6578J), Vrinda Jatia Trust (PAN - AACTV6577H). Pudumjee Plant Laboratories Limited (PAN - AABCP1193K). These persons/entities do not hold any shares in the Company. Kindly note the same. Thanks and Regards, Priya Nair, Company Secretary
-----------------------	--

Individuals/Hindu undivided Family				
Searial No.	1	2		
Name of the Shareholders (I)	YASHVARDHAN JATIA	ARUN KUMAR MAHABIRPRASAD JATIA	Click here to go back	
PAN (II)	AHMPJ5008N	AACPJ2611C	Total	
No. of fully paid up equity shares held (IV)	100	38530	38630	

file:////10.0.0.197/d/199Data/199Data/Backup-19042016/Data/Data/Data/Naveen/TCL/TCL% 202018-19/BSE/SHP/31-12-2018/TCL_XBRL_Report_December% 202018.html (8 of 25)16-01-2019 PM 02:04:53

No. Of Partly paid- up equity shares held (V)			
No. Of shares underlying Depository Receipts (VI)			
Total nos. shares held (VII) = (IV) +(V)+ (VI)	100	38530	38630
Shareholding as a % of total no. of shares (calculated as per SCRR, 1957) (VIII) As a % of (A+B+C2)	0.01	3.54	3.55

Number of Voting	Number of Voting Rights held in each class of securities (IX)			
Class eg:X	100	38530	38630	
Class eg:y				
Total	100	38530	38630	
Total as a % of Total Voting rights	0.01	3.54	3.55	
No. Of Shares Underlying Outstanding convertible securities (X)				
No. of Shares Underlying Outstanding Warrants (Xi)				

No. Of Shares Underlying Outstanding convertible securities and No. Of Warrants (Xi) (a)			
Shareholding , as a % assuming full conversion of convertible securities (as a percentage of diluted share capital) (XI)= (VII) +(Xi)(a) As a % of (A+B+C2)	0.01	3.54	3.55
Number of Locked	in shares (XII)		
No. (a)			
As a % of total Shares held (b)			
Number of Shares p	oledged or otherwise encumbered ((XIII)	
No. (a)			
As a % of total Shares held (b)			
Number of equity shares held in dematerialized form (XIV)	100	38530	38630
Reason for not prov	viding PAN		
Reason for not providing PAN			
Shareholder type	Promoter Group	Promoter	

	Any Other (specify)				
Searial No.	1	2	3		
Category	Bodies Corporate	Bodies Corporate	Trusts	Click here to go back	
Name of the Shareholders (I)	CHEM MACH PVT LTD	SUMA COMMERCIAL PRIVATE LIMITED	YASHVARDHAN JATIA TRUST (ARUN KUMAR MAHABIR PRASAD JATIA, GAUTAM N JAJODIA, TRUSTEES OF THE TRUST)		
PAN (II)	AAACC2370C	AAACP7210Q	AAATY4137A	Total	
No. of the Shareholders (I)	1	1	1	3	
No. of fully paid up equity shares held (IV)	65000	342690	118410	526100	
No. Of Partly paid- up equity shares held (V)					
No. Of shares underlying Depository Receipts (VI)					
Total nos. shares held (VII) = (IV) +(V)+ (VI)	65000	342690	118410	526100	
Shareholding as a % of total no. of shares (calculated as per SCRR, 1957) (VIII) As a % of (A+B+C2)	5.98	31.51	10.89	48.37	

Number of Voting	Number of Voting Rights held in each class of securities (IX)			
Class eg: X	65000	342690	118410	526100
Class eg:y				
Total	65000	342690	118410	526100
Total as a % of Total Voting rights	5.98	31.51	10.89	48.37
No. Of Shares Underlying Outstanding convertible securities (X)				
No. of Shares Underlying Outstanding Warrants (Xi)				
No. Of Shares Underlying Outstanding convertible securities and No. Of Warrants (Xi) (a)				
Shareholding , as a % assuming full conversion of convertible securities (as a percentage of diluted share capital) (XI)= (VII) +(X) As a % of (A +B+C2)	5.98	31.51	10.89	48.37
Number of Locked	in shares (XII)			
No. (a)				

 $file: /// 10.0.0.197/d/199 Data/199 DataBackup-19042016/Data/Data/Data/Naveen/TCL/TCL \\ \ 202018-19/BSE/SHP/31-12-2018/TCL_XBRL_Report_December \\ \ 202018.html \\ \ 202018.h$

As a % of total Shares held (b)				
Number of Shares	pledged or otherwise encumb	ered (XIII)		
No. (a)				
As a % of total Shares held (b)				
Number of equity shares held in dematerialized form (XIV)	65000	342690	118410	526100
Reason for not prov	viding PAN			
Reason for not providing PAN				
Shareholder type	Promoter Group	Promoter Group	Promoter Group	

	Individuals (NonResident Individuals/ Foreign Individuals)				
Searial No.	1	2			
Name of the Shareholders (I)	VRINDA JATIA	VASUDHA JATIA	Click here to go back		
PAN (II)	AHOPJ6928K	AHPPJ9121K	Total		
No. of fully paid up equity shares held (IV)	15000	11000	26000		
No. Of Partly paid- up equity shares held (V)					

No. Of shares underlying Depository Receipts (VI)			
Total nos. shares held (VII) = (IV) +(V)+ (VI)	15000	11000	26000
Shareholding as a % of total no. of shares (calculated as per SCRR, 1957) (VIII) As a % of (A+B+C2)	1.38	1.01	2.39
Number of Voting	Rights held in each class of securitie	s (IX)	
Class eg: X	15000	11000	26000
Class eg:y			
Total	15000	11000	26000
Total as a % of Total Voting rights	1.38	1.01	2.39
No. Of Shares Underlying Outstanding convertible securities (X)			
No. of Shares Underlying Outstanding Warrants (Xi)			
No. Of Shares Underlying Outstanding convertible securities and No. Of Warrants (Xi) (a)			

file:////10.0.0.197/d/199Data/199DataBackup-19042016/Data/Naveen/TCL/TCL% 202018-19/BSE/SHP/31-12-2018/TCL_XBRL_Report_December% 202018.html (14 of 25)16-01-2019 PM 02:04:53

Shareholding , as a % assuming full conversion of convertible securities (as a percentage of diluted share capital) (XI)= (VII) +(X) As a % of (A +B+C2)	1.38	1.01	2.39		
Number of Locked	in shares (XII)				
No. (a)					
As a % of total Shares held (b)					
Number of Shares p	oledged or otherwise encumbered (X	III)			
No. (a)					
As a % of total Shares held (b)					
Number of equity shares held in dematerialized form (XIV)	15000	11000	26000		
Reason for not prov	iding PAN				
Reason for not providing PAN					
Shareholder type	Promoter Group	Promoter Group			
	Financial Institutions/ Banks				
Searial No.	1				

 $file:///10.0.0.197/d/199Data/D9DataBackup-19042016/Data/Data/Naveen/TCL/TCL\%202018-19/BSE/SHP/31-12-2018/TCL_XBRL_Report_December\%202018.html and the second seco$

Name of the Shareholders (I)	BANK OF INDIA	Click here to go back
PAN (II)	AAACB0472C	Total
No. of fully paid up equity shares held (IV)	83159	83159
No. Of Partly paid- up equity shares held (V)		
No. Of shares underlying Depository Receipts (VI)		
Total nos. shares held (VII) = (IV) +(V)+ (VI)	83159	83159
Shareholding as a % of total no. of shares (calculated as per SCRR, 1957) (VIII) As a % of (A+B+C2)	7.65	7.65
Number of Voting	Rights held in each class of securities (IX)	

Class eg: X	83159	83159
Class eg:y		
Total	83159	83159
Total as a % of Total Voting rights	7.65	7.65
No. Of Shares Underlying Outstanding convertible securities (X)		

file:///10.0.0.197/d/199Data/199DataBackup-19042016/Data/Data/Naveen/TCL/TCL% 202018-19/BSE/SHP/31-12-2018/TCL_XBRL_Report_December% 202018.html (16 of 25)16-01-2019 PM 02:04:53

No. of Shares Underlying Outstanding Warrants (Xi)		
No. Of Shares Underlying Outstanding convertible securities and No. Of Warrants (Xi) (a)		
Shareholding , as a % assuming full conversion of convertible securities (as a percentage of diluted share capital) (XI)= (VII) +(X) As a % of (A +B+C2)	7.65	7.65
Number of Locked	in shares (XII)	
No. (a)		
As a % of total Shares held (b)		
Number of equity shares held in dematerialized form (XIV)	83159	83159
Reason for not prov	viding PAN	
Reason for not		

providing PAN

Individuals - i.Individual shareholders holding nominal share capital up to Rs. 2 lakhs.

 $file: /// 10.0.0.197/d/199 Data/199 DataBackup-19042016/Data/Data/Data/Naveen/TCL/TCL \\ \ 202018-19/BSE/SHP/31-12-2018/TCL_XBRL_Report_December \\ \ 202018.html \\ \ 202018.h$

Searial No.	1	2	3	4		
Name of the Shareholders (I)	G SHANKAR	SUNAINA NARESHKUMAR SARAF	KISHOR UTTAM NAIK	DADY RUSTOMJEE MEHER HOMJEE	Click here to go back	
PAN (II)	AAPPS7304A	AAMPS4370D	AACPN2794A	ZZZZZ99999Z	Total	
No. of fully paid up equity shares held (IV)	14254	30955	20821	19685	85715	
No. Of Partly paid- up equity shares held (V)						
No. Of shares underlying Depository Receipts (VI)						
Total nos. shares held (VII) = (IV) +(V)+ (VI)	14254	30955	20821	19685	85715	
Shareholding as a % of total no. of shares (calculated as per SCRR, 1957) (VIII) As a % of (A+B+C2)	1.31	2.85	1.91	1.81	7.88	
Number of Voting Rights held in each class of securities (IX)						
Class eg: X	14254	30955	20821	19685	85715	
Class eg:y						
Total	14254	30955	20821	19685	85715	
Total as a % of Total Voting rights	1.31	2.85	1.91	1.81	7.88	

No. Of Shares Underlying Outstanding convertible securities (X)					
No. of Shares Underlying Outstanding Warrants (Xi)					
No. Of Shares Underlying Outstanding convertible securities and No. Of Warrants (Xi) (a)					
Shareholding , as a % assuming full conversion of convertible securities (as a percentage of diluted share capital) (XI)= (VII) +(X) As a % of (A +B+C2)	1.31	2.85	1.91	1.81	7.88
Number of Locked	in shares (XII)				
No. (a)					
As a % of total Shares held (b)					
Number of equity shares held in dematerialized form (XIV)	14254	30955	20821	0	66030
Reason for not prov	viding PAN				

Reason for not providing PAN

Textual Information(1)

Text Block

Textual Information(1)	PAN details not provided by shareholder
------------------------	---

Any Other (specify)						
Searial No.	1	2	3	4	5	6
Category	Bodies Corporate	Bodies Corporate	Bodies Corporate	HUF	HUF	Others
Category / More than 1 percentage	More than 1 percentage of shareholding					
Name of the Shareholders (I)	RENAISSANCE PAINTS PRIVATE LIMITED	STONE MASTERS (INDIA) PVT LTD	DEEJAY MINING AND EXPORTS PVT LTD	OM HARI HALAN	SARWANKUMAR DEVIDUTT SARAF	THACKER AND COMPANY LIMITED UNCLAIMED SHARES DEMAT SUSPENSE ACCOUNT
PAN (II)	AAACG2763M	AADCS1003R	AAACR7038L	AAAHO0139A	AAAHS9815F	AAACT3200A
No. of the Shareholders (I)	1	1	1	1	1	1
No. of fully paid up equity shares held (IV)	31547	63044	60495	24682	28577	52126

file:///10.0.0.197/d/199Data/199DataBackup-19042016/Data/Data/Naveen/TCL/TCL%202018-19/BSE/SHP/31-12-2018/TCL_XBRL_Report_December%202018.html (20 of 25)16-01-2019 PM 02:04:53

No. Of Partly paid- up equity shares held (V)						
No. Of shares underlying Depository Receipts (VI)						
Total nos. shares held (VII) = (IV) +(V)+ (VI)	31547	63044	60495	24682	28577	52126
Shareholding as a % of total no. of shares (calculated as per SCRR, 1957) (VIII) As a % of (A+B+C2)	2.9	5.8	5.56	2.27	2.63	4.79
Number of Voting	Rights held in each c	lass of securities (I	X)			
Class eg: X	31547	63044	60495	24682	28577	52126
Class eg:y						
Total	31547	63044	60495	24682	28577	52126
Total as a % of Total Voting rights	2.9	5.8	5.56	2.27	2.63	4.79
No. Of Shares Underlying Outstanding convertible securities (X)						
No. of Shares Underlying Outstanding Warrants (Xi)						

No. Of Shares Underlying Outstanding convertible securities and No. Of Warrants (Xi) (a)							
Shareholding , as a % assuming full conversion of convertible securities (as a percentage of diluted share capital) (XI)= (VII) +(X) As a % of (A +B+C2)	2.9	5.8	5.56	2.27	2.63	4.79	
Number of Locked	in shares (XII)						
No. (a)							
As a % of total Shares held (b)							
Number of equity shares held in dematerialized form (XIV)	31547	63044	60495	24682	28577	52126	
Reason for not prov	Reason for not providing PAN						
Reason for not providing PAN							

	Any Other (specify)				
Searial No.					
Category					

file:////10.0.0.197/d/199Data/abackup-19042016/Data/Data/Naveen/TCL/TCL% 202018-19/BSE/SHP/31-12-2018/TCL_XBRL_Report_December% 202018.html (22 of 25)16-01-2019 PM 02:04:53

 $file: /// 10.0.0.197/d/199 Data/199 DataBackup-19042016/Data/Data/Data/Naveen/TCL/TCL \\ \ 202018-19/BSE/SHP/31-12-2018/TCL_XBRL_Report_December \\ \ 202018.html \\ \ 202018.h$

Category / More than 1 percentage	
Name of the Shareholders (I)	Click here to go back
PAN (II)	Total
No. of the Shareholders (I)	0
No. of fully paid up equity shares held (IV)	0
No. Of Partly paid- up equity shares held (V)	
No. Of shares underlying Depository Receipts (VI)	
Total nos. shares held (VII) = (IV) +(V)+ (VI)	0
Shareholding as a % of total no. of shares (calculated as per SCRR, 1957) (VIII) As a % of (A+B+C2)	0
Number of Voting	Rights held in each class of securities (IX)
Class eg: X	0
Class eg:y	
Total	0
Total as a % of Total Voting rights	0

No. Of Shares Underlying Outstanding convertible securities (X)	
No. of Shares Underlying Outstanding Warrants (Xi)	
No. Of Shares Underlying Outstanding convertible securities and No. Of Warrants (Xi) (a)	
Shareholding , as a % assuming full conversion of convertible securities (as a percentage of diluted share capital) (XI)= (VII) +(X) As a % of (A +B+C2)	0
Number of Locked	in shares (XII)
No. (a)	
As a % of total Shares held (b)	
Number of equity shares held in dematerialized form (XIV)	0
Reason for not prov	viding PAN

Reason for not providing PAN

Details of Shares which remain unclaimed for Public

Searial No.	Number of shareholders	Outstanding shares held in demat or unclaimed suspense account	voting rights which are frozen	Disclosure of notes on shares which remain unclaimed for public shareholders
1	1	52126	52126	